





#### TX 350

Introducing the new benchmark of three-row luxury, where up to seven can ride in premium comfort. The first-of-its-kind TX boasts a 275-horsepower, turbocharged 2.4-liter engine and eight-speed automatic transmission. Explore a suite of premium technology, including Lexus Interface. And innovations such as standard Lexus Safety System+ 3.03 and Digital Latch with Safe Exit Assist4 bring added peace of mind to every drive.

#### TX 550h+ LUXURY PLUG-IN HYBRID

The smoothness of an electric drive. And the go-anywhere confidence of an advanced gas/electric hybrid powertrain. Experience the best of all worlds with the TX 550h+ Plug-in Hybrid Electric Vehicle (PHEV). Based on the generously equipped Luxury model, the TX 550h+ PHEV is designed to let you plug in on your schedule and has up to a manufacturer-estimated 33 miles of pure electric driving.

#### TX 500h F SPORT PERFORMANCE

With its extensive performance upgrades, the TX F SPORT Performance heightens the driving experience at every turn. This SUV makes a daring first impression with its exclusive exterior upgrades and unique 22-inch alloy wheels. And when you experience its Adaptive Variable Suspension, and innovative turbocharged and electrified powertrain—rated at 366 net combined horsepower¹ and 409 lb-ft of torque¹—it will leave a lasting impression on you.

TX 350 Luxury shown in Celestial Silver Metallic (left), TX 550h+ Luxury Plug-in Hybrid in Wind Chill Pearl (center) and TX 500h F SPORT Performance Luxury in Incognito















TX 500h F SPORT Performance Luxury shown in Caviar



Introducing the first-ever Lexus TX, an all-new luxury three-row SUV where every seat has been thoughtfully designed to let passengers plug in or simply unwind. A generous cargo area behind the third row helps ensure nothing gets left behind. This is more than a three-row SUV. This is the new era of three-row luxury.

# THREE ROWS. ALL LEXUS.

Introducing the first-ever TX.
A three-row SUV as only Lexus could imagine.



#### LUXURY FOCUSED ON YOU

Indulgent details that elevate every drive.

Crafted with a meticulous obsession to detail, the cockpit of the TX is a reminder that the inspiration behind every Lexus starts with the driver. With sculpted power-adjustable heated front seats with available ventilation, three-zone climate control and available selectable ambient lighting, the TX feels as if it was tailored just for you. An easy-access center console and standard wireless charging offer added convenience. Rich materials including Black Grained trim and available semi-aniline leather-trimmed seating bring added elegance to every road trip. And as the cabin was designed to reduce unwanted noise, the TX is more than just a three-row SUV-it's your three-row sanctuary.



 $TX\,350\,Luxury\,AWD\,shown\,with\,Black\,semi-aniline\,leather\,and\,Black\,Grained\,interior\,trim$ 




#### $TX\,350\,Luxury\,shown\,with\,Birch\,semi-aniline\,leather\,and\,Black\,Grained\,interior\,trim$


### ROOM FOR EVERYONE. COMFORT FOR ALL.

Find relaxation in a space designed to help you get away from it all.

Whether you prefer to sit in the front, the back, or somewhere in the middle, every seat in the TX has been crafted to feel like your personal retreat. Lexus engineers spent countless hours crafting the third row of the TX, analyzing everything from hip angles to resting foot positions in order to create an ideal seating position. USB-C ports<sup>11</sup> and innovative storage cubbies for every seat help provide power and storage for everyone's favorite gadgets. Available heated and ventilated second-row captain's chairs offer an elevated level of customized comfort. And the available panorama glass roof further opens up the TX's bright and spacious cabin.







### **EXPRESSIVE** DESIGN

With its powerful stance and elegant details, the TX captivates from every angle.

Boldly original. Distinctly Lexus. Every element of the TX was carefully considered to ensure this SUV carries a commanding presence. Its stance: athletic and powerful, purposely designed to evoke the signature driving performance crafted by the Lexus master drivers. Announcing every arrival is the front fascia, which proudly wears the latest expression of the Unified Spindle grille and is adorned with dramatic LED lighting. Available 22-inch wheels bring added style to any journey. And in the rear, the signature LED Blade Taillamp ensures that this SUV leaves a lasting impression.



TX 350 Luxury AWD shown with options in Wind Chill Pearl




With 97 cubic feet of total cargo capacity,<sup>12</sup> the TX offers room for more possibilities. With all seats up, this SUV provides 20.2 cubic feet of cargo space behind the third row—enough room for seven standard-sized carry-on suitcases. A Power Rear Door with Kick Sensor<sup>13</sup> provides easy access, and for added convenience an available power-folding split third-row seat provides additional cargo space with the touch of a button. And with two available 120V power outlets,<sup>14</sup> you can power your favorite electronic devices, no matter where your travels take you.

### **LEAVE NOTHING** *BEHIND*

Access a generous cargo area that lets you bring more along for every adventure.



TX 350 Luxury AWD shown with Birch semi-aniline leather interior trim



TX 500h F SPORT Performance Luxury shown in Incognito



Whether your journeys take you across the country or simply across town, every facet of the TX has been engineered to deliver an exceptional driving experience. Its strong, rigid chassis has been paired with an expertly tuned suspension to deliver a ride that's as smooth as it is responsive. Three potent powertrains are available, each of which gives the TX the brawn to tow 5,000 pounds? And with all-wheel drive offered across all TX models, this three-row SUV can give you the confidence to take on your every drive.

### CROWD-PLEASING PERFORMANCE

Offering three distinct powertrains, available all-wheel drive and a towing capacity of 5,000 pounds, the TX is ready to help you take command of every road trip.



### HIGHLY REFINED. HIGHLY RESPONSIVE.

Elevate every drive with a turbocharged engine that effortlessly blends power and efficiency.

This is where impeccable engineering meets intuitive response. Powering the TX 350 is a 2.4-liter turbocharged in-line 4-cylinder engine rated at 275 horsepower.¹ Its flat torque curve helps you more easily access its 317 lb-ft of torque¹ to give you the passing power you need, when you need it. For added confidence in almost any weather, available electronically controlled full-time all-wheel drive doesn't just handle the road—it reacts to it. Monitoring surface conditions in real time, this system can automatically shift engine power between the front and rear axles of the TX, and can send as much as 50% of available drive force to the rear wheels when needed.



TX 350 Luxury AWD shown in Wind Chill Pearl

23



### AS PLUGGED IN AS YOU WANT TO BE

Take charge with the TX 550h+ Plug-in Hybrid Electric Vehicle\*

Based on the generously equipped Luxury model, the TX 550h+ is a PHEV that features a 3.5-liter V6 gasoline engine, a high-density lithium-ion battery pack and an advanced all-wheel drive system that work in concert to produce 404 net combined horsepower. With a full charge, the TX 550h+ has an estimated 33 miles of pure-electric driving. And when your journey takes you beyond the plug, the TX 550h+ can seamlessly continue to operate in hybrid mode.

\*Limited availability



Connect to your drive like never before with the TX 500h F SPORT Performance AWD. Unique exterior styling elements—including a revised front fascia and 22-inch alloy wheels—are as functional as they are striking. Its powerful electrified powertrain combines a potent 2.4-liter turbocharged gasoline engine with a high-capacity battery and high-torque electric motors to produce 366 net combined horsepower¹ and a 0–60 mph time of just 6.1 seconds.¹5 In addition, its Adaptive Variable Suspension allows you to customize shock absorber settings to optimize comfort and handling characteristics.

TX 500h F SPORT Performance Luxury shown in Nightfall Mica

#### DIRECT4 ALL-WHEEL DRIVE


Fundamental to this TX's expression of performance is its innovative DIRECT4 all-wheel drive system, which utilizes a high-output electronic axle (eAxle) to help drive the rear wheels. Highly intelligent, this system constantly monitors how each individual wheel is interacting with the road, imperceptibly shifting power as needed to optimize traction and heighten your feeling of control. Not only does this system help provide instantaneous power off the line, it can also seamlessly shift the character of the vehicle to better reflect the needs of your drive. Relaxing when you want it. Engaging when you desire it. This is driving, evolved.

### THE TX 500h F SPORT PERFORMANCE

Introducing our newest expression of hybrid power.







TX 350 Premium AWD shown with Black NuLuxe® and Black Grained interior trim

## ON THE CUTTING EDGE

With features including Lexus Interface, a stunning 14-inch touchscreen display and wireless Apple CarPlay<sup>®8</sup> integration, this is technology designed around you.



Go beyond interaction. Experience connection, where technology can learn to understand you. Case in point: Lexus Interface<sup>2</sup> seamlessly connects you via touchscreen-or voice-to the many benefits of an active Drive Connect<sup>2</sup> trial or subscription. Its Intelligent Assistant feature gets smarter over time, and Cloud Navigation offers more accurate directions. Plus, it includes the convenience of the Profiles feature. which allows different drivers to create personalized settings that can be used across vehicles equipped with Lexus Interface. The product of relentless imagination and human-centered design, this is technology as it should be.



#### TECHNOLOGY TO ELEVATE YOUR EVERY DRIVE

The TX offers a suite of advanced driver-assist technologies that put innovation at your command.


True luxury should make you feel at ease. That's why the TX offers a host of available technologies designed to bring confidence and convenience to every drive. Among the many benefits of an active Drive Connect<sup>2</sup> trial or subscription, Traffic Jam Assist<sup>16</sup> provides hands-free steering assistance, automatic braking and acceleration in low-speed traffic situations. Advanced Park<sup>17</sup> and Panoramic View Monitor<sup>18</sup> make it easier to get the TX in and out of tight parking spaces. And when parked, Digital Latch with Safe Exit Assist<sup>4</sup> can monitor surroundings for oncoming vehicles or bicyclists, and can prevent the door from opening until conditions are determined to be clear.



TX 350 Luxury AWD shown with options in Wind Chill Pearl









### COMMAND CENTRAL CENTERED AROUND THE DRIVER

Experience connected technology at your fingertips and at the forefront of driver convenience.

#### **WIRELESS ANDROID AUTO**

With wireless Android Auto<sup>TM19</sup> compatibility, you can connect your Android<sup>TM20</sup> phone to experience your apps on the vehicle's touchscreen multimedia display. Play your music via your favorite apps such as Spotify<sup>®21</sup> and Pandora,<sup>®</sup> send messages through a range of commonly used apps like WhatsApp,<sup>®</sup> navigate with Google Maps,<sup>22</sup> and request information—all with your voice. For added convenience, Android Auto can also help shorten your commute by automatically finding alternate routes if it detects heavy traffic.

#### WIRELESS APPLE CARPLAY

With wireless Apple CarPlay<sup>®8</sup> integration, you can access the same familiar interface from your iPhone<sup>®9</sup> through the vehicle's touchscreen multimedia display. Simply connect your iPhone to get directions, make calls, send and receive messages via Siri,<sup>®23</sup> and get access to your favorite apps like Waze,<sup>®</sup> Spotify and Apple Audiobooks.

#### **DIGITAL KEY**

Share vehicle access via the Lexus app. With an active Remote Connect<sup>24</sup> trial or subscription, the available Digital Key<sup>24</sup> feature makes it simple for you and up to seven friends to lock, unlock and start your TX by smartphone.

#### **ADVANCED PARK**

Moving in and out of tight parking spots has never been easier. Available Advanced Park<sup>17</sup> is designed to control steering, acceleration, braking and gear changes when parallel parking or entering/exiting a perpendicular parking space.

#### PANORAMIC VIEW MONITOR

Four available high-resolution cameras mounted on the front, sides and rear of the vehicle give drivers a bird's-eye view of the near environment! Moving View and See-Through View options create a composite image of the vehicle's surroundings as on-screen guides help assist with parking and tight maneuvering.

#### DIGITAL REARVIEW MIRROR

The available Digital Rearview Mirror can help increase your field of vision via a high-definition camera that's designed to provide an unobstructed view of the road behind you. Simply toggle the lever to switch between analog and digital mirror modes.

#### MARK LEVINSON SURROUND SOUND

Unlock a deeper appreciation of sound and experience music in its highest fidelity with available Mark Levinson® PurePlay Surround Sound. Boasting 1,800 watts and 21 speakers meticulously positioned throughout the cabin, this bespoke system envelops you in a three-dimensional soundscape that's crafted by the same masters who engineer six-figure home audio systems.

#### **HEAD-UP DISPLAY**

To help keep your focus on the road ahead, an available 10-inch Head-Up Display projects key information, such as current vehicle speed or specific navigation<sup>25</sup> directions, at customizable heights onto the windshield.

#### TRAFFIC JAM ASSIST

Like cruise control for when highway traffic isn't cruising. With an active Drive Connect<sup>26</sup> trial or subscription, this available technology<sup>16</sup> can monitor surrounding traffic in condensed, low-speed driving situations and automatically move forward and brake as needed to keep a preset following distance behind the preceding vehicle. In addition to providing hands-free steering assistance, this system can automatically bring the vehicle to a complete stop, then resume its path of travel as forward traffic begins to move.

#### **DELIVERY AND TECHNOLOGY SPECIALISTS**

To help you get the most out of these and other features in your new Lexus, a Vehicle Delivery Specialist will walk you through nearly every setting and function you desire. And to answer questions that arise after delivery, a Vehicle Technology Specialist can offer expert guidance in person or without you ever leaving the driveway via camera-enabled apps like FaceTime. Learn more about these services at lexus.com/specialists.

#### PEACE OF MIND,

STANDARD.

Lexus Safety System+ 3.0<sup>3</sup> is an integrated suite of standard active safety equipment and convenience features.

### PRE-COLLISION SYSTEM WITH PEDESTRIAN DETECTION AND INTERSECTION SUPPORT

With its radar and camera capabilities, this system<sup>27</sup> is capable of detecting motorcycles and, under certain circumstances, can provide support to warn of or mitigate collisions with oncoming vehicles and vehicles that are crossing at intersections.<sup>28</sup> This intelligent system can also detect bicyclists and pedestrians in certain situations, including while turning left or right at an intersection. Should the system detect a potential frontal collision, it can help provide steering assistance and/or automatically brake to help mitigate or avoid a collision.

#### **ROAD SIGN ASSIST**

This system<sup>29</sup> uses a built-in camera to help provide certain road sign information in the instrument panel or even on the available Head-Up Display. In addition to displaying speed limit information, the system can alert you of certain detected signs you otherwise might have missed.

#### LANE TRACING ASSIST

When All-Speed Dynamic Radar Cruise Control<sup>30</sup> with Curve Speed Management is enabled, this hands-on system<sup>31</sup> monitors visible lane markings and can recognize vehicles ahead. To help the driver keep their vehicle centered in the lane, it can provide steering assistance. Designed for peace of mind, the system can even be used in traffic and on highways with gradual curves.

#### ALL-SPEED DYNAMIC RADAR CRUISE CONTROL WITH CURVE SPEED MANAGEMENT

Radar and camera technology help to keep you at a preset speed and distance from vehicles ahead, even in stop-and-go traffic. If the system<sup>30</sup> detects you getting closer than the preset distance, it automatically slows your vehicle—even to a complete stop. At highway speeds, when the road ahead clears, your Lexus returns to its preset speed. This system is designed to detect curves in the road and automatically reduce vehicle speed as needed for a smoother, more confident driving experience.

#### LANE DEPARTURE ALERT WITH STEERING ASSIST

This system<sup>32</sup> utilizes a camera to monitor visible lane markings. If an inadvertent lane departure is detected at speeds above 32 mph, the system is designed to warn you so that you can steer back into the lane, and can even take slight corrective measures to help keep you within your visibly marked lane.

#### **INTELLIGENT HIGH BEAMS**

To help provide greater visibility for you as well as other drivers, Intelligent High Beams<sup>33</sup> offer added illumination to help keep you focused on the road. When the road ahead is clear, the system defaults to high-beam mode, then temporarily switches to low beams when it detects the headlamps or taillamps of vehicles ahead.



**TX 350** 

TX 500h F SPORT **PERFORMANCE AWD**  TX 550h+ PLUG-IN **HYBRID AWD** 

275

HORSEPOWER1 TURBOCHARGED IN-LINE 4 ENGINE

LB-FT TORQUE1

LITER

NET COMBINED HORSEPOWER<sup>1</sup> 2.4-LITER TURBOCHARGED IN-LINE 4 ENGINE + LEXUS HYBRID ELECTRIC DRIVE

NET COMBINED HORSEPOWER<sup>1</sup> 3.5-LITER V6 ENGINE + LEXUS PLUG-IN HYBRID ELECTRIC DRIVE

LB-FT TORQUE1

LITER

LITER

FWD or AWD DIRECT4 AWD DIRECT4 AWD

8-SPEED

ELECTRONICALLY CONTROLLED TRANSMISSION

6-SPEED

ELECTRONICALLY CONTROLLED TRANSMISSION

ELECTRONICALLY CONTROLLED CONTINUOUSLY VARIABLE TRANSMISSION

8.0 FWD / 7.8 AWD 6.1

21/27/23 FWD 27/28/27 20/26/23 AWD

MANUFACTURER-ESTIMATED MPG35

0-60 MPH (SEC)<sup>15</sup>

CTY / HWY / CMB MANUFACTURER-ESTIMATED MPG<sup>35</sup>

0-60 MPH (SEC)15

33 MILES

MANUFACTURER-ESTIMATED ALL-ELECTRIC DRIVING RANGE<sup>6</sup>

#### **DIMENSIONS**

OVERALL LENGTH 203.1 IN (TX 350, TX 550h+), 203.5 IN (TX 500h F SPORT Performance) / WHEELBASE 116.1 IN / WIDTH 78.3 IN (MIRRORS FOLDED) / HEIGHT 70.1 IN / CARGO VOLUME, SEATS UP/DOWN 20.2/97.0 CU FT<sup>12</sup> / FRONT LEGROOM 41.6 IN / SECOND-ROW LEGROOM 39.5 IN / THIRD-ROW LEGROOM 33.5 IN

#### WHEELS



20-in

20-in multispoke alloy wheels with Dark Gray finish STANDARD TX 350



20-in multispoke alloy wheels with machined finish STANDARD

TX 350 Premium, TX 350 Luxury



22-in

22-in multispoke alloy wheels with Silver finish

37

STANDARD TX 550h+ Luxury (PHEV) AVAILABLE TX 350 Luxury



22-in split-five-spoke alloy wheels with Dark Gray and Black finish STANDARD

TX 550h F SPORT Performance Premium, TX 550h F SPORT Performance Luxury

#### **FEATURES**



#### TX 350

Standard features:

Seating for seven

5,000-lb towing capacity<sup>7</sup>

Three-row NuLuxe®-trimmed seating with second-row bench

Manual-folding third-row seats

Multi-zone climate control

Ambient lighting

Heated front seats

Rear manual sunshades

Power Rear Door with Kick Sensor<sup>13</sup>

Power-folding outside mirrors

Aluminum roof rails

20-in multispoke alloy wheels with Dark Gray finish

Wireless phone charger<sup>10</sup>

Lexus Safety System+ 3.03

Digital Latch with Safe Exit Assist<sup>4</sup>

Blind Spot Monitor<sup>36</sup> with Rear

Cross-Traffic Alert<sup>37</sup>

Lexus Interface<sup>2</sup> with 14-in touchscreen display Safety Connect<sup>2</sup> and Service Connect<sup>2</sup> with up

to 10-year trial\*

Remote Connect<sup>2</sup> 3-year trial\*

Wi-Fi Connect<sup>2</sup> (AT&T hotspot) with up to 30-day/3GB trial\*

Drive Connect<sup>2</sup> with Cloud Navigation, Intelligent Assistant and Destination Assist 3-year trial\*

Wireless Apple CarPlay<sup>®8</sup> integration
Wireless Android Auto<sup>TM19</sup> compatibility

#### **Options**

Digital Key<sup>24</sup> (requires Remote Connect<sup>2</sup> subscription, 3-year trial included)\*

**Cold Area Package:** Windshield wiper de-icer, heated steering wheel

\*4G network dependent



#### **TX 350 PREMIUM**

Includes TX features, and adds or replaces:

Seating for seven (six with available captain's chairs)

Power-folding third-row seats

Ventilated front seats

Lexus Memory System for driver's seat, steering wheel and outside mirrors

Panorama glass roof

20-in multispoke alloy wheels with machined finish

Intuitive Parking Assist with Auto Braking<sup>38</sup>

#### **Options**

Heated and ventilated second-row captain's chairs (up to six passengers can be accommodated with captain's chairs)

Mark Levinson®39 21-speaker PurePlay Surround Sound

**Cold Area Package:** Windshield wiper de-icer, heated steering wheel

**Technology Package:** 12.3-in multiinformation display, Panoramic View Monitor, <sup>18</sup> Advanced Park<sup>17</sup>

**Convenience Package:** Front Cross-Traffic Alert<sup>40</sup>; Traffic Jam Assist<sup>16</sup> (requires Drive Connect<sup>2</sup> subscription, 3-year trial included)\* and Digital Key<sup>24</sup> (requires Remote Connect<sup>2</sup> subscription, 3-year trial included)\*



#### **TX 350 LUXURY**

Includes Premium features, and adds or replaces:

Semi-aniline leather-trimmed seats

Four-way driver and passenger lumbar support with cushion extender

Heated second-row outboard seats

Heated leather-trimmed steering wheel

Thematic Ambient Illumination

Auto-leveling headlamps and cornering lamps

#### **Options**

22-in multispoke alloy wheels with Silver finish

Heated and ventilated second-row captain's chairs (up to six passengers can be accommodated with captain's chairs)

Mark Levinson<sup>39</sup> 21-speaker PurePlay Surround Sound

**Cold Area Package:** Windshield wiper de-icer

**Technology Package:** 12.3-in multiinformation display, Panoramic View Monitor,<sup>18</sup> Advanced Park,<sup>17</sup> Digital Rearview Mirror, Head-Up Display

**Convenience Package:** Front Cross-Traffic Alert<sup>40</sup>; Traffic Jam Assist<sup>16</sup> (requires Drive Connect<sup>2</sup> subscription, 3-year trial included)\* and Digital Key<sup>24</sup> (requires Remote Connect<sup>2</sup> subscription, 3-year trial included)\*



#### TX 500h F SPORT PERFORMANCE PREMIUM

Includes Premium features except panorama glass roof, and adds or replaces:

Seating for six

Heated and ventilated second-row captain's chairs

Thematic Ambient Illumination

12.3-in multi-information display

F SPORT-tuned Adaptive Variable Suspension

Vehicle Dynamics Integrated Management<sup>41</sup> with Dynamic Rear Steering

F SPORT front fascia, rear valance, black roof rails, Dark Chrome window trim surround and black power-folding outside mirrors

F SPORT aluminum pedals, scuff plates and NuLuxe-trimmed heated front seats

22-in split-five-spoke alloy wheels with Dark Gray and Black finish

Active Sound Control

#### **Options**

Mark Levinson 21-speaker PurePlay Surround Sound

120V/1,500-watt power outlet14

**Cold Area Package:** Windshield wiper de-icer, heated steering wheel

**Technology Package:** Panoramic View Monitor, <sup>18</sup> Advanced Park <sup>17</sup> with Remote Park <sup>17</sup>

**Convenience Package:** Front Cross-Traffic Alert<sup>40</sup>; Traffic Jam Assist<sup>16</sup> (requires Drive Connect<sup>2</sup> subscription, 3-year trial included)\* and Digital Key<sup>24</sup> (requires Remote Connect<sup>2</sup> subscription, 3-year trial included)\*



#### TX 500h F SPORT PERFORMANCE LUXURY

Includes F SPORT Performance Premium features, and adds or replaces:

Leather-trimmed seats

F SPORT heated leather-trimmed steering wheel

Mark Levinson 21-speaker PurePlay Surround Sound

Panorama glass roof

#### **Options**

120V/1,500-watt power outlet14

**Cold Area Package:** Windshield wiper de-icer

**Technology Package:** Panoramic View Monitor, <sup>18</sup> Advanced Park<sup>17</sup> with Remote Park<sup>17</sup> Digital Rearview Mirror, Head-Up Display

**Convenience Package:** Front Cross-Traffic Alert<sup>40</sup>; Traffic Jam Assist<sup>16</sup> (requires Drive Connect<sup>2</sup> subscription, 3-year trial included)\* and Digital Key<sup>24</sup> (requires Remote Connect<sup>2</sup> subscription, 3-year trial included)\*



#### TX 550h+ LUXURY (PHEV)

Includes Luxury features except panorama glass roof, and adds or replaces:

Seating for six

Semi-aniline leather-trimmed seating

Heated and ventilated second-row captain's chairs

12.3-in multi-information display

Mark Levinson 21-speaker PurePlay Surround Sound

6.6-kW onboard charger

22-in multispoke alloy wheels with Silver finish

#### **Options**

120V/1,500-watt power outlet14

**Cold Area Package:** Windshield wiper de-icer

**Technology Package:** Panoramic View Monitor, <sup>18</sup> Advanced Park<sup>17</sup> with Remote Park<sup>17</sup> Digital Rearview Mirror, Head-Up Display

Convenience Package: Front Cross-Traffic Alert<sup>40</sup>; Traffic Jam Assist<sup>16</sup> (requires Drive Connect<sup>2</sup> subscription, 3-year trial included)\* and Digital Key<sup>24</sup> (requires Remote Connect<sup>2</sup> subscription, 3-year trial included)\*

39

#### INTERIOR & TRIM

EATHER	HER	EATHER	
BIRCH NULUXE, LEATHER OR SEMI-ANILINE LEATHER	PEPPERCORN NULUXE OR SEMI-ANILINE LEATHER	BLACK NULUXE, LEATHER OR SEMI-ANILINE LEATHER	BLACK GRAINED TRIM

DIDCHANING	
BIRCH NULUXE®	•=+
BIRCHLEATHER	•
BIRCH SEMI-ANILINE LEATHER	▲★
PEPPERCORN NULUXE	
PEPPERCORN SEMI-ANILINE LEATHER	<b>≜</b> ★
BLACK NULUXE	•=+
BLACK LEATHER	•
BLACK SEMI-ANILINE LEATHER	<b>≜</b> ★
	*

#### **EXTERIOR**

WIND CHILL PEARL	CELESTIAL SILVER METALLIC	CLOUDBURST GRAY*	INCOGNITO	CAVIAR	NIGHTFALL MICA
•=+	•=+	• ■	<b>*</b>	•   •	•=+
•	•		•	•	•
▲★	▲★	<b>≜</b> ★		<b>≜</b> ★	Δ±
A* 	A* ■ A* •■◆	<b>■ △</b> ★		■ ^* •=*	■ ^* •■◆
A*	AR	A*		A#	AR
•••	•••	•=		<b>787</b>	•••
<b>△</b> ★	<b>.</b> <b>∆</b> ★	<b>▲</b> ★	•	<b>.</b> A*	<b>∆</b> ★
A.R.	AR	47		48	AR

TX •

TX Premium

TX Luxury 🔺

TX FSPORT Performance Premium •

TX FSPORT Performance Luxury

TX PHEV Luxury 🖈

#### **ACCESSORIES**

The Lexus accessory line<sup>42</sup> is as well-crafted as your exquisitely designed Lexus vehicle. And ours are the only Lexus accessories that are warranted for up to 48 months/50,000 miles<sup>43</sup> and honored at every Lexus dealership in the nation. For more, please visit lexus.com/accessories.















- A 20-in five-spoke accessory wheels with Black finish
  - Activity mount<sup>13</sup>
    All-weather cargo mat<sup>12</sup>
    All-weather floor liners<sup>44</sup>
- B Ball mount<sup>7</sup>
  Blackout emblem overlays
  Body side moldings
- C Cargo net<sup>12</sup>
  Cargo tote<sup>12</sup>
  Carpet cargo mat<sup>12</sup>
  Carpet floor mats<sup>44</sup>
  Charge cable—mobile
  Coin holder / ashtray cup
- D Dashcam<sup>45</sup>
  Door edge film by 3M<sup>TM</sup>
- E Door edge guards
  Emergency assistance kit
  First aid kit
- F Illuminated cargo sills
  Illuminated door sills
- G Key gloves
  Mudguards
  Paint protection film by 3M<sup>TM46</sup>
  Rear hatch cargo lamp
  Roof rack cross bars<sup>47</sup>
  Running boards
  Side puddle lamps
  Tow hitch<sup>7</sup>
  Trailer ball<sup>7</sup>
  Wheel locks

#### **DISCLOSURES**

WARRANTY Four-year/50,000-mile Lexus Limited Warranty. Six-year/70,000-mile Powertrain Warranty. Six-year/unlimited-mileage Corrosion Perforation Warranty. Eight-year/100,000-mile Hybrid System Warranty. Ten-year/150,000-mile Hybrid Battery Warranty. All warranties with zero deductible. See the TX Warranty and Services Guide at your Lexus dealer for details.

1. Ratings achieved using required premium unleaded gasoline w/ an octane rating of 91 or higher. If premium fuel is not used, performance will decrease. 366 net combined horsepower for TX 500 hF SPORT Performance AWD. 404 net combined horsepower for TX 550 h+ AWD. 2. Lexus Interface Services depend on certain factors outside of Lexus' control in order to operate, including 4G network availability. a cellular connection and GPS signal. Without any one or more of these things, operability may be limited or precluded, including access to response center and emergency support. Services vary by vehicle and are subject to change at any time without notice. Requires app download/registration and subscription after trial (if applicable). Terms of Use apply. Data charges may apply. See Owner's Manual and https://drivers.lexus.com/lexusdrivers/technology/interface. For Lexus Interface Services' data collection, use, sharing and retention practices, please visit https://www.lexus.com/privacy. All trials begin on original purchase or lease date of new vehicle, with the exception of Wi-Fi for which trial begins at time of activation. Paid subscription required after trial (if applicable). For Safety Connect, stolen vehicle police report required to use Stolen Vehicle Locator. Automatic Collision Notification activates only in limited circumstances. For Remote Connect, use only if aware of circumstances surrounding vehicle and it is legal and safe to do so (e.g., do not remotely start a gas engine vehicle in an enclosed space or if vehicle is occupied by a child). Drive Connect service not available in every city or roadway. For Service Connect, information provided is based on the last time data was collected from vehicle and is not real-time data. Wi-Fi Connect service not available everywhere or in every vehicle. Valid in contiguous U.S. and Alaska. Up to 5 devices supported. Integrated Streaming requires subscription for third-party provider services. Wi-Fi Connect trial (if applicable) begins at time of enrollment and expires the earlier of: 3GB of data is used or 30 days after enrollment. 3. Lexus Safety System+ effectiveness depends on many factors including road, weather and vehicle conditions. Drivers responsible for paying attention to their surroundings and driving safely. See Owner's Manual for limitations. 4. Do not rely exclusively on Safe Exit Assist. Always look for approaching traffic before exiting the vehicle. See Owner's Manual for limitations. 5. Limited availability. See your preferred Lexus dealer for details. 6. Manufacturer's est. all-electric driving 33-mile range rating for 2024 Lexus TX 550h+ using EPA's preliminary testing procedure standards on a full charge. Operates at speeds up to 84 mph. For comparison purposes only. Mileage will vary for many reasons, including vehicle's condition and how/where you drive. Battery capacity also decreases with time and use which will reduce range. See www.fueleconomy.gov. 7. Never tow beyond a vehicle's published towing capacities. 8. To wirelessly use Apple CarPlay on your car display, you need a compatible Apple smartphone with an active data plan. You can check which smartphones are compatible at https://www.apple.com/ios/carplay/. Operability depends on network availability, a cellular connection and GPS signal. Services subject to change at any time without notice. Data charges may apply. To learn more, go to https://lexusconnectedtechnologysupport.com/lexus/home. To learn more about Lexus' connected services data collection, use, sharing and retention practices, please visit https://www.lexus.com/privacy. Apple CarPlay is a registered trademark of Apple Inc. 9. iPhone is a registered trademark of Apple Inc. All rights reserved. 10. Wireless charging may not be compatible with all mobile phones, smart devices, tablets, e-readers, MP3/WMA players and like products. 11. Charging may not be compatible with all mobile phones, smart devices, tablets, e-readers, MP3/WMA players and like models. 12. Cargo and load capacity limited by weight and distribution. Always properly secure cargo and cargo area. 13. Installation of a tow hitch receiver or other accessories located near the rear bumper may require disabling or removing the kick sensor, and the sensor operation setting in your vehicle should be turned off. See Owner's Manual for limitations. 14. Rated for a combined 1,500 watts for two two-prong outlets. See Owner's Manual for additional limitations and details. 15. Performance figures are for comparison only and were obtained with prototype vehicles by professional drivers. 16. Traffic Jam Assist requires an active trial or subscription to Drive Connect. Traffic Jam Assist is not an automated driving system, requires driver supervision at all times, and is designed to function on controlled access freeways at speeds of 25 mph or less. Use this system in accordance with applicable laws. Before operating, refer to Owner's Manual for instructions and limitations. 17. Do not overly rely on Advanced Park and use only in accordance with applicable laws. Remain attentive to surroundings. When using Remote Park, operator must have their key fob, continuously interact w/ smartphone w/ Bluetooth connectivity and ensure safe clearance around vehicle. Before operating, review Owner's Manual for instructions and limitations. 18. The Panoramic View Monitor does not provide a comprehensive view of the area surrounding your vehicle. Look around to confirm clearance. See Owner's Manual for limitations. 19. To wirelessly use Android Auto on your car display, you need a compatible Android smartphone with an active data plan. You can check which smartphones are compatible at https://www.android.com/auto/compatiblility/. Operability depends on network availability, a cellular connection and GPS signal. Services subject to change at any time without notice. Data charges may apply. To learn more, go to https://lexusconnectedtechnologysupport.com/lexus/home. To learn more about Lexus' connected services data collection, use, sharing and retention practices, please visit https://www.lexus.com/privacy. Google, Android Auto, You Tube Music and other marks are trademarks of Google LLC. 20. Android is a trademark of Google LLC. 21. Subject to smartphone connectivity and capability. Apps, prices and services vary by phone carrier and are subject to change at any time without notice. Data charges may apply. Spotify is a registered trademark of Spotify Technology Holding. 22. Always drive safely and obey traffic laws. Functionality depends on many factors outside of Lexus' control. Actions and services subject to change at any time without notice. Google Assistant requires compatible smartphone. Operability depends on network availability, a cellular connection and GPS signal. Data charges may apply. To learn more, go to https://lexusconnectedtechnologysupport.com/lexus/home. To learn more about Lexus connected services data collection, use, sharing and retention practices, please visit https://www.lexus.com/privacy. 23. Siri is a registered trademark of Apple Inc. 24. Digital Key requires active Remote Connect trial or subscription. Use only if aware of circumstances surrounding vehicle and it is legal and safe to do so (e.g., do not remotely start a gas-engine vehicle in an 1 enclosed space or if vehicle is occupied by a child). Remote Connect depends on certain factors outside of Lexus' control in order to operate, including 4G network availability, a cellular connection and GPS signal. Without any one or more of these things, operability may be limited or precluded. Services subject to change at any time without notice. Digital Key also requires Bluetooth connectivity. Remote Connect is included with select paid Connected Services packages. See your Lexus dealer for details. Terms of Use apply. Data charges may apply. See Owner's Manual and https://drivers.lexus.com/lexusdrivers/technology/interface for additional details. To learn about Lexus Interface's connected services data collection, use, sharing and retention practices, please visit https://www.lexus.com/privacy. Trial period begins on original purchase or lease date of new vehicle. Paid subscription required after trial (if applicable). Terms of Use apply 25. Be sure to obey traffic regulations and maintain awareness of road and traffic conditions at all times. System functionality and accuracy of information depends on many factors. Use common sense when relying on information provided. Services and programming subject to change. Updates may be available at an additional cost. See Owner's Manual for limitations. 26. Drive Connect availability and accuracy depend on factors outside of Lexus' control in order to operate, including 4G network availability, a cellular connection and GPS signal. Without any one or more of these things, operability may be limited or precluded. Services subject to change at any time without notice. Requires app download/registration and subscription required after trial (if applicable). Terms of Use apply, See Owner's Manual and https://drivers.lexus.com/lexusdrivers/fechnology/interface for limitations. To learn about Lexus' connected services data collection, use, sharing and retention practices, visit https://www.lexus.com/privacy. Trial period begins on original purchase or lease date of new vehicle. Paid subscription required after trial (if applicable). Terms of Use apply. 27. The Pre-Collision System (PCS) with Pedestrian Detection (PD) is designed to help reduce the crash speed and damage in certain frontal collisions involving a vehicle, a pedestrian bicyclist or motorcyclist. PCS w/PD is not a substitute for safe and attentive driving. System effectiveness depends on many factors, such as speed, size and position of vehicle, pedestrian, bicyclist or motorcyclist, and weather, light and road conditions. See Owner's Manual for limitations. 28. Intersection Support is designed to detect a pedestrian or approaching vehicle at intersections under certain conditions, determine if impact is imminent and help reduce impact speed. It is not a substitute for safe and attentive driving. See Owner's Manual for limitations. 29. Road Sign Assist only recognizes certain road signs. See Owner's Manual for limitations. 30. Dynamic Radar Cruise Control is not a substitute for safe and attentive driving. See Owner's Manual for instructions and limitations. 31. The Lane Tracing Assist (LTA) lane centering function is designed to read visible lane markers and detect other vehicles under certain conditions. It is only operational when DRCC is engaged. See Owner's Manual for limitations. 32. Lane Departure Alert with Steering Assist is designed to read visible lane markers under certain conditions. It provides a visual/audible alert and slight steering force when lane departure is detected. It is not a collision-avoidance system or substitute for safe and attentive driving. Effectiveness depends on many factors including road, weather and vehicle conditions. See Owner's Manual for limitations. 33. Intelligent High Beams operate at speeds above approximately 21 mph. Minimum speeds may vary by model. See Owner's Manual for instructions and limitations. 34. Cloudburst Gray available for an additional charge. 35. Projected EPA-estimated MPG ratings determined by manufacturer. EPA estimates not available at time of publishing. Use for comparison purposes only. Your mileage will vary for many reasons, including your vehicle's condition and how/where you drive. See www.fueleconomy.gov. 36. Do not rely exclusively on Blind Spot Monitor. Look over shoulder and use turn signal. See Owner's Manual for limitations. 37. Do not rely exclusively on the Rear Cross-Traffic Alert. Visually confirm clearance during use. See Owner's Manual for limitations. 38. Intuitive Parking Assist may warn drivers of, and potentially brake for, collisions with certain objects when traveling at low speeds. Drivers should visually confirm clearance during use. See Owner's Manual for limitations. 39. Mark Levinson is a registered trademark of Harman International Industries, Inc. 40. Do not overly rely on the Front Cross-Traffic Alert system. Always visually confirm that it is safe to proceed. See Owner's Manual for limitations. 41. Vehicle Dynamics Integrated Management (VDIM) is not a substitute for safe and attentive driving practices. Factors including speed, road conditions, weather and steering input can all affect whether VDIM will be effective. See Owner's Manual for limitations. 42. Accessories may vary by model year, not be available in all regions of the country, or require a special order. Please see your dealer for availability. 43. All Accessories (Genuine Lexus and F SPORT) installed at time of retail vehicle delivery are warranted for the same time as the new vehicle warranty (48 months/50,000 miles). Accessories purchased after retail vehicle delivery and installed by an authorized Lexus dealer are warranted for 12 months from date of purchase or installation, regardless of mileage, or the remainder of any applicable new vehicle limited warranty, whichever is greater. Accessories purchased over the counter are covered for 12 months from date of purchase. For all Accessories, refer to the Lexus accessory limited warranty and materials included with accessory for coverage and conditions. 44. This floor liner or floor mat was designed specifically for use in your model and model year vehicle and SHOULD NOT be used in any other vehicle. To avoid potential interference with pedal operation, each liner or mat must be secured with its fasteners. Do not install a floor liner or mat on top of an existing floor liner or mat. 45. Dashcam may not record under certain conditions. Use in accordance with applicable laws. See dashcam Owner's Manual for details. 46. Genuine Lexus Paint Protection Film by 3MTM is designed for specific sections of the vehicle most prone to chipping which may vary depending on vehicle model. Select applications may require an additional charge. Lexus Genuine Accessory Warranty only applies when installation is performed by a trained Lexus-approved installer. See Lexus dealer for details. 47. Do not overload vehicle and properly secure roof load. See Owner's Manual for weight limits and restriction

Lexus strives to build vehicles to match customer interest, and thus they typically are built with popular options and option packages. Not all options/packages are available separately, and some may not be available in all regions of the country. Lexus Interface display shown may not reflect most recent over-the-air enhancements. See lexus.com for information about options/packages commonly available in your area. If you would prefer a vehicle without any or with different options, contact your dealer to check for current availability or the possibility of placing a special order. Specifications, features, equipment, technical data, performance figures, options, and color and trim are based upon information available at time of publishing, are subject to change without notice, and are for mainland U.S.A. vehicles only. Vehicles shown may be prototypes, shown using visual effects and/or shown with options. Actual models may vary. Colors depicted may vary based on multiple factors, including ambient lighting and the format in which they are being viewed (e.g., computer, mobile device, or print). See your Lexus dealer for details. Lexus reminds you to wear seatbelts, secure children in rear seat, obey all traffic laws and drive responsibly. For more information, call 800-USA-LEXUS (872-5398) or visit lexus.com. To learn more about your financing options, contact your Lexus dealer or call Lexus Financial Services at 800-874-7050.

# WHAT AMAZING IDEAS WILL YOU INSPIRE NEXT?

